

ASW5120-LB-G3 Quick Installation Guide





1 General Information

This quick installation guide does not replace the description in the user manual.

The contents of this guide may be updated or revised due to product development. The information in this guide is subject to change without notice. The latest version of this document and the manual for installation, commissioning, configuration and decommissioning are to be found in PDF format at www.solplanet.net.

2 Safety

2.1 Intended use

The product is a battery system for residential and works with the solar hybrid inverters. It is a low voltage Li-ion battery storage system that has its own control unit. It can be operated in on-grid, off-grid and backup modes with all the compatible inverters.

The product is suitable for indoor and outdoor use. Outdoor use as long as temperature range is fulfilled between -18° C $\sim 58^{\circ}$ C.

The product must only be operated with the inverters which are claimed by AISWEI. The inverters must be compatible with this product.

The battery system must only be used as stationary equipment.

Alterations to the product are not allowed unless the written permission of AISWEI is achieved. Unauthorized alterations will void the guarantee and warranty claims. AISWEI will not be held liable for any damage caused by such illegal changes.

The product is not suitable for supplying life-sustaining medical devices. Please ensure that no personal injury would lead due to the power outage of the battery system.

The product must only be used in countries for which it is approved or released by AISWEI and the grid operator.

Use this product only in accordance with the information provided in this documentation and with the locally applicable standards and directives. Any other application may cause personal injury or property damage.

The type label must remain permanently attached to the product.

This document does not replace any regional, state, provincial, federal or national laws, regulations or standards that apply to the installation, electrical safety and use of the product.

2.2 Important safety instructions

The product has been designed and tested in accordance with international safety requirements. To prevent personal injury and property damage and to ensure long-term operation of the product, read this section carefully and observe all safety information at all times.

\land DANGER

Danger to life due to DC voltages of the battery!

When the battery system connected to the inverter, and the ON/OFF button switch is ON, the batteries will generate a DC voltage which will be present in the DC cable and live components.

- Do not touch non-insulated parts or cables.
- Do not touch the DC conductors.
- Do not touch any energized part of the product.
- Do not open the product.
- All work on the product must only be carried out by qualified personnel who have read and fully understood all safety information contained in this document.
- Disconnect the product from voltage sources and ensure it cannot be reconnected before working on the product.
- Wear suitable personal protective equipment, in accordance with local regulations, when working on the product.

⚠ WARNING

Danger to life due to electric shock from destruction of measurement devices due to overvoltage!

Overvoltage can damage a measurement device and result in voltage being present in the enclosure of the measurement device. Touching the live enclosure of the measuring device results in death or lethal injuries due to electric shock.

• Only use measuring devices with a higher volatge range than the system battery voltage.

▲ WARNING

Risk of injury due to weight of product!

Injuries may result if the product is lifted incorrectly or dropped while being transported or mounted.

- Lift and transport the product carefully.
- Wear suitable personal protective equipment, in accordance with local regulations, when working on the product.

NOTICE

Damage to the battery system due to electrostatic discharge!

Internal components of the battery system can be irreparably damaged by electrostatic discharge.

• Ground yourself before touching any component.

NOTICE

Damage to the battery due to particles and water!

Particles such as dust and sand can damage the battery and impair its functionality.

• Open the battery cover is forbidden!

2.3 Symbols on the label



Beware of a danger zone!

This symbol indicates that the product must be additionally grounded if additional grounding or equipotential bonding is required at the installation site.



Beware of high voltage and operating current!

The battery operates at high voltage and current. Work on the battery must only be carried out by skilled and authorized electricians.



Beware of explosion!

The battery is an electro chemical, and there is an explosion risk in extreme cases. Please keep away of it when the danger occurs.



Beware of danger to children! The battery must be Inaccessible to children.



Beware Flammable Keep the battery system away from open flames or ignition sources of danger with flam!



WEEE designation

Do not dispose of the product together with the household waste but in accordance with the disposal regulations for electronic waste applicable at the installation site.

CE

CE marking

The product complies with the requirements of the applicable EU directives.



Certification mark The product has been tested by TÜV and obtained the quality certification mark.



RCM Mark

The product complies with the requirements of the applicable Australian standards.

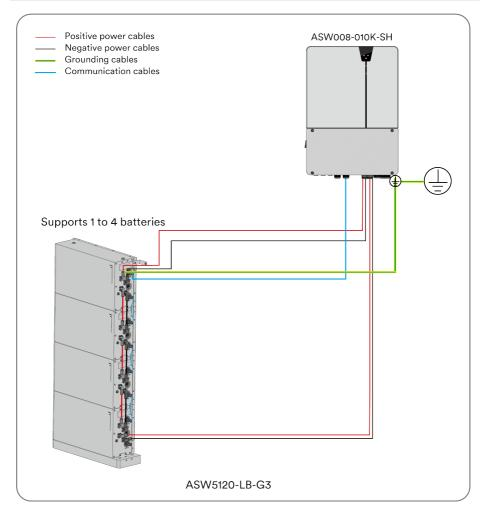


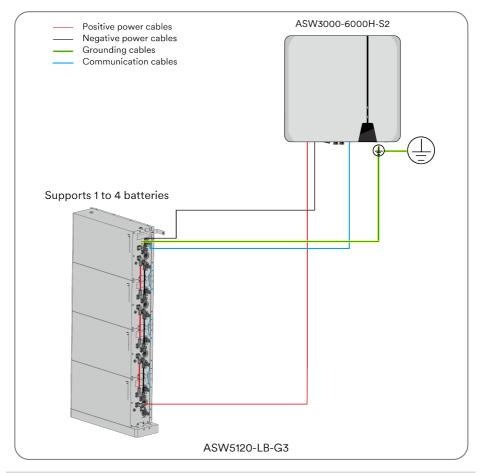
The battery is recyclable The battery can be recycled by a professional recycling organization, please refer to the relevant local regulations.



Observe the documentation Observe all documentation supplied with the product.

3 System Wiring Diagram





4 EU Declaration of Conformity

Within the scope of the EU directives:

-Electromagnetic compatibility directive 2014/30/EU

(L 96/79-106, March 29, 2014)(EMC)

CE

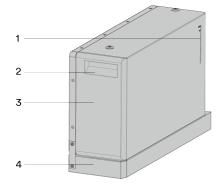
-Low voltage directive 2014/35/EU (L 96/357-374, March 29, 2014)(LVD)

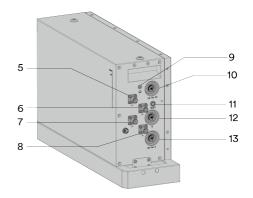
Restriction of the use of certain hazardous substances 2011/65/EU

(L 174/88, June 8, 2011) and 2015/863/EU (L 137/10, March 31,2015) (RoHS)

AISWEI New Energy Technology (Yangzhong) Co., Ltd confirms herewith that the products described in this document are in compliance with the fundamental requirements and other relevant provisions of the above mentioned directives. The entire EU Declaration of Conformity can be found at www.solplanet.net.

5 Overview



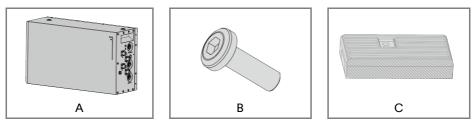


Object	Description
1	LED indicator
2	Handle
3	Battery module
4	Base
5	P+
6	P-
7	P+
8	P-
9	Grounding
10	Link port out
11	On/Off
12	DI
13	Link port in

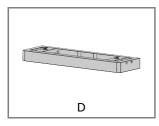
6 Scope of Delivery

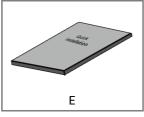
6.1 Standard package


Battery Module Package



Base Package

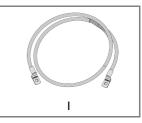




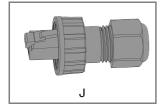





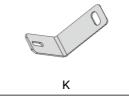




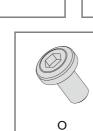
L







Ν





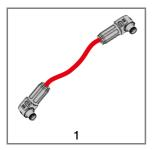
0

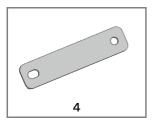
QG0075_ASW5120-LB-G3_EN_540-300731-01_V02_1024

Object	Description	Quantity
А	Battery module	1
В	M5x16 screw	1
С	Decorative cover	1
D	Base	1
E	Quick installation guide	1
F	Communication output cable	1
G	Positive cable	1
Н	Negative cable	1
I	PE cable	1
J	Terminating resistor	1
К	L-bracket	2
L	Module locking plate (left)	1
М	Module locking plate (right)	1
Ν	Expansion anchor bolt (M8 X 80)	2
0	M5X10 screw	8
Р	Hexagon screw (M6 X 16)	1

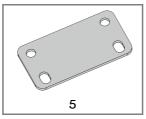
6.2 Optional package


Parallel Connection Package (only in parallel version)

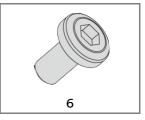




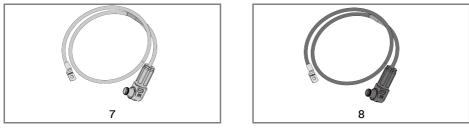




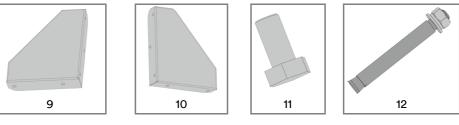




Output Cable(3m) Package



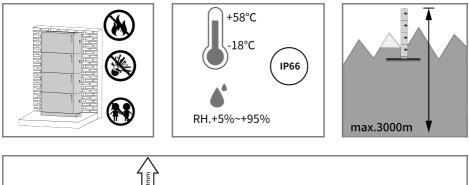
Wall Mounting Optional Package

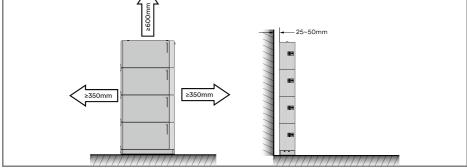


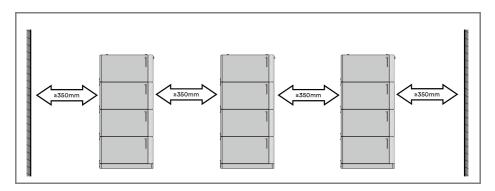
Object	Description	Quantity
1	Parallel positive cable	1
2	Parallel negative cable	1
3	Parallel communication cable	1
4	Module locking plate (left)	1
5	Module locking plate (right)	1
6	M5X10 screw	6
7	Positive cable-optional	1
8	Negative cable-optional	1
9	Wall bracket (left)	1
10	Wall bracket (right)	1
11	M10*20 bolt	4
12	Expansion anchor bolt (M8 X 80)	6

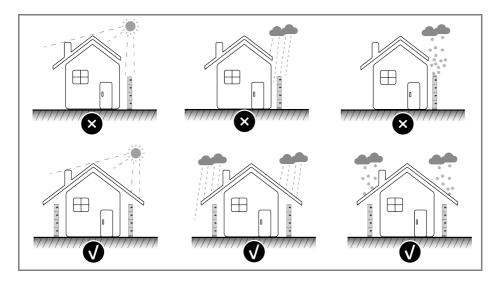
QG0075_ASW5120-LB-G3_EN_540-300731-01_V02_1024

7 Mounting Environment






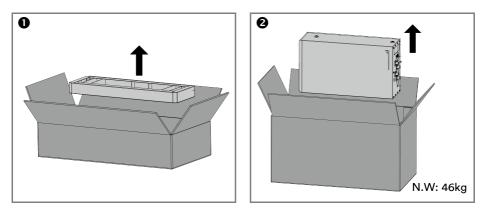


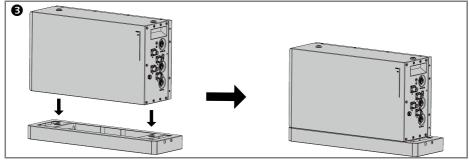


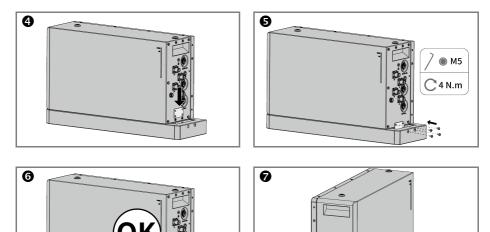
8 Dimensions



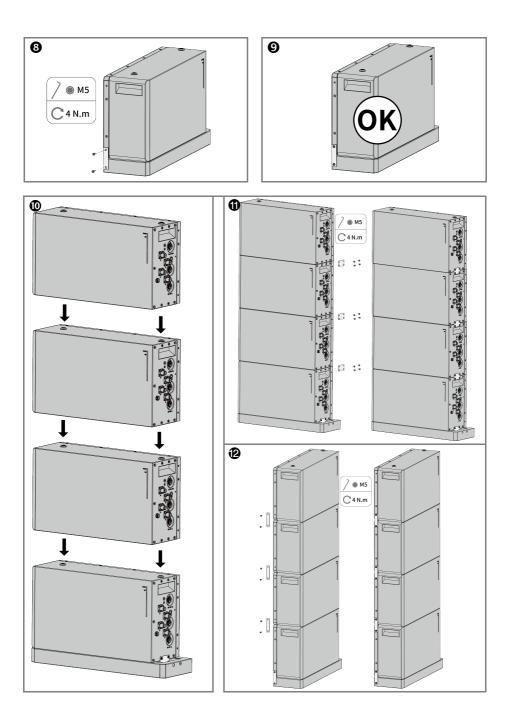
9 Mounting

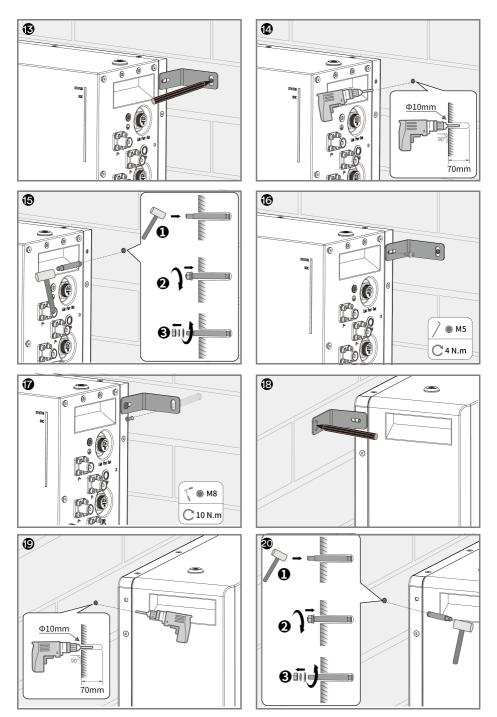




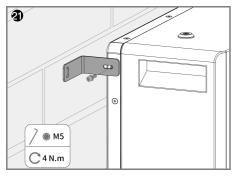


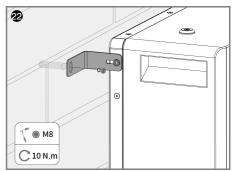
QG0075_ASW5120-LB-G3_EN_540-300731-01_V02_1024

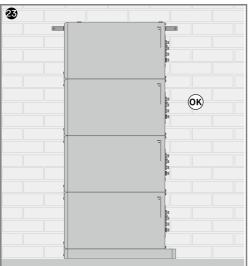




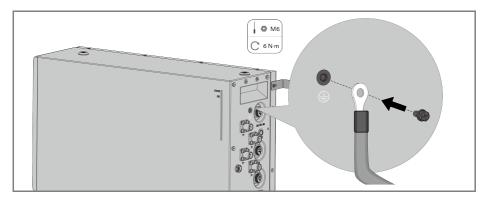
QG0075_ASW5120-LB-G3_EN_540-300731-01_V02_1024





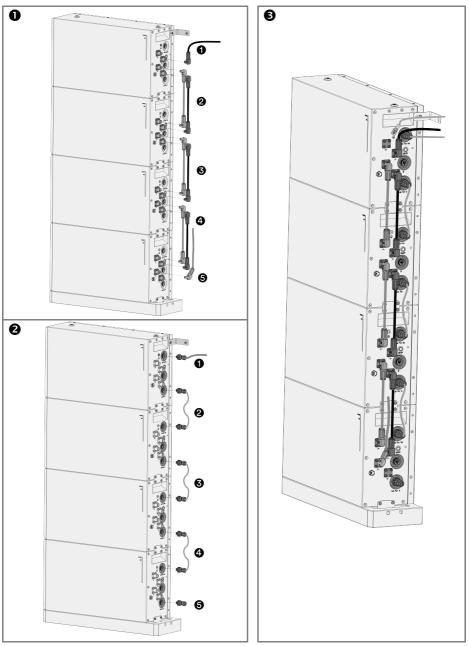


10 Second Protective Grounding

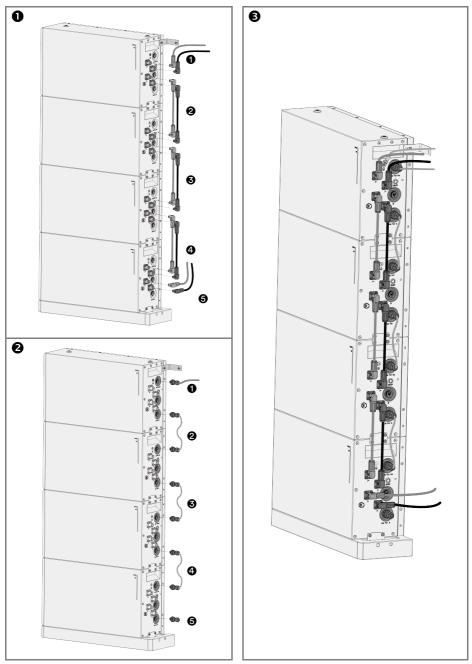


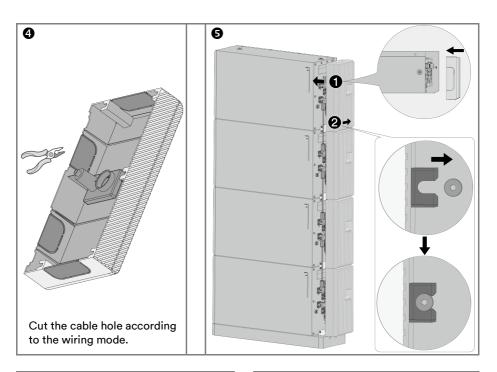
11 Battery Connection

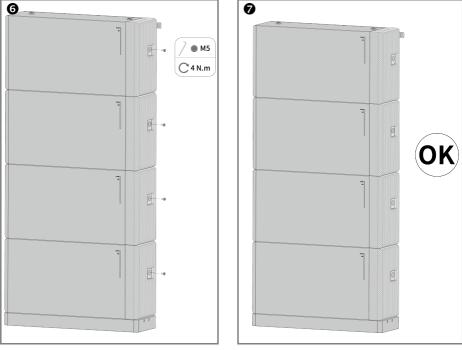
1-4 modules connection with only one set of output cable (120A max)



2-4 modules connection with two sets of output cables in parallel (210A max)







12 Contact

Please contact our Service Department if you have any technical questions about our products.

The following information is needed to provide necessary assistance:

- ---Battery model
- ---Battery series number
- ——Fault code
- ---Installation location

EMEA

Service email: service.EMEA@solplanet.net

APAC

Service email: service.APAC@solplanet.net

LATAM

Service email: service.LATAM@solplanet.net

Aiswei Greater China

Service email: service.china@aiswei-tech.com

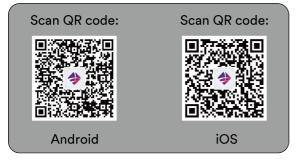
Hotline: +86 400 801 9996

Taiwan

Service email: service.taiwan@aiswei-tech.com

Hotline: +886 809089212

https://solplanet.net/contact-us





AISWEI Technology Co., Ltd. Web: www.solplanet.net Add.: Room 905B, 757 Mengzi Road, Huangpu District, Shanghai, 200023,China

